

PARTIAL DISCHARGE MEASURING SET DAC-PD-3



DAC-PD-3 provides Wide Band (10kHz~4MHz) and Narrow Band (10kHz~200kHz). Since bandwidth can be easily chosen according as the kind of test specimen and measuring sensitivity, etc., DAC-PD-3 is available with partial discharge tests such as electric equipments, electronic parts and insulating materials.

Application

- > Electric Equipments :Generators, motors, transformers, cables
- Electric Parts: Capacitors etc.
- Insulating materials
- Power devices
- High frequency equipments: compact high frequency transformers

Features

Select bandwidth of frequencyNarrow band: 10kHz - 200kHz

Wide band: 10kHz - 4MHz

- Detects only partial discharge pulse by suppressing noises from testing source with a differential measuring circuit.
- •Automatically measures Q-MAX at a specified repetition rate of partial discharge pulses per second (PPS).
- Possible to analyze "partial discharge phase" since phase gate is set optionally.
- •Noise suppressor circuit is controlled from outside through GP-IB.

Specifications

●Attenuator : Attenuation 0.1dB~66.5dB(Input Resistance 50Ω)

●Amplifier : Frequency Band Wide Band 10kHz~4MHz

Narrow Band 10kHz~200kH

•Pulse Counter : Max. 99999 counts (Pulse Resolution 10μs)

•Q-MAX Display : 1pC - 100000pC

•Interface : GP-IB

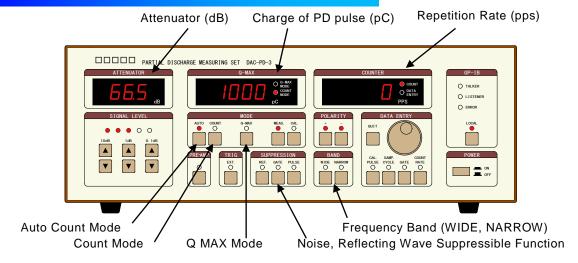
Analog Output : Linear, DC output by Log, Waveform monitor output
 Other Specs : Phase Gate 0 - 359°(set every 1°steps optionally)

•Power Source :AC100V±10% 50/60Hz

Size & Weight : W430 x H150 x D385 (mm) 11kgAccessories :1)Coaxial cable (BNC:20m x1, 2m x2)

2)AC Cord 1 pc 3)Grounding Cable 2 pcs 4)Storage Bag 1 pc

Front Panel



•Q-MAX Mode

This mode is suitable for detecting the magnitude at a single maximum partial discharge.

COUNT Mode

N-q Characteristic can be obtained by measuring repetition rate of PD pulses for Charge of PD pulses.

AUTO COUNT mode

In AUTO COUNT MODE, the maximum partial discharge magnitude for the specified repetition rate of partial discharge pulses can be measured.

(Partial discharge magnitude is output in Log and V-q Characteristic can be obtained.)

Noise Suppressible Function

- ◆Periodicity noises can be masked.
- ◆Pulse noises can be masked by detecting the noises from CT and aerial wire.
- ◆Charge pulse can be masked for a given length of times to reflex waves after detection.

Phase Gate Setup

Phase Gate can be set 0~359° at every 1° steps optionally.



Ck

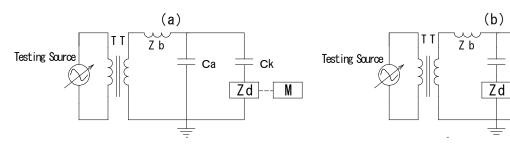
М

Ca

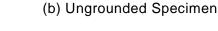
Function Explanation

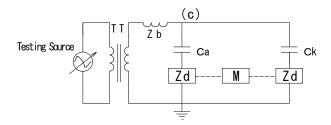
- In Narrow Frequency (NARROW BAND), since PD pulses at 10kHz 200kHz can be detected and amplified. Narrow Band mode is suitable for specimen constructed distribution contract circuit and can measure generators, motors, transformers, cables and capacitors.
- In wide band (WIDE BAND), since PD pulse at 10kHz~4MHz can be detected and amplified, thus is superior for pulse resolution. Wide band mode is suitable for specimen constructed focused constant circuit and can measure power devices, compact high frequency transformers.
- N-q characteristic test can be performed with COUNT mode since Pulse Counter is built-in.
 (N: repetition rate of PD pulse, q:partial discharge magnitude)
- Possible to analyze "partial discharge-phase" since phase gate is set optionally.
- Periodicity noise can be masked.(External control is also possible.)

Connecting Diagrams



(a) Grounded Specimen





Ca: Specimen

Ck: Coupling Capacitor

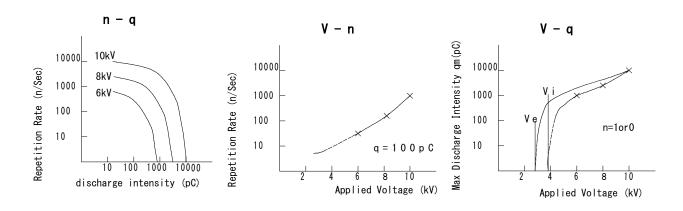
Zb : Blocking Coil

Zd: Detecting Impedance

M : Partial Discharge Measuring Set

(c) Ungrounded Specimen (Balanced Circuit)

Characteristic Observed



Option Accessories

■ Calibrator Model DAC-CP-2



Output Voltage :5V, 50VLamp Time :<20nSGenerating Pulses :0~10000pC

•Repetition Frequency :50Hz

•Power Source : Battery 7.2V

•Size : W170×H60×D110(mm)

•Weight :800g, approx.

■ Detector Model PDE-2



Applicable Frequency Band: 10kHz - 4MHzMax. Applicable Current: Balance Circuit 5A

:Un-balance Circuit 1A :W170×H70×D110(mm)

Size : W170×H70×D1Weight : 1kg, approx.

■ PD Detecting Box Model DAC-PDB-2

Blocking Coil, Coupling Capacitor and Detector (DAC-PDE-2) are built-in one box.

Rated Voltage : AC12kVRated Current : 3ACapacitance : 2000pF

•Size & Weight: W260×H340×D230(mm) 7kg



■ Blocking Coil & Coupling Capacitor Model DAC-LCC series

High Inductive Blocking Coil and Coupling Capacitor are built-in one unit. Select a suitable model according as test voltages.

	DAC-LCC-15	DAC-LCC-30	DAC-LCC-50
Rated Voltage(kV)	15	30	50
Rated Current(A)	3	3	3
Capacitance(pF)	1000	1000	600
Hight(mm)	512	702	912
Weight(kg)	8	13	15



2015/03/15



1-34-22, Tobitakyu, Chofu Tel.: 81 42 490 6929(Export Dept) FAX: 81 42 490 6807

s2258@soken-jp.com www.soken-jp.com

